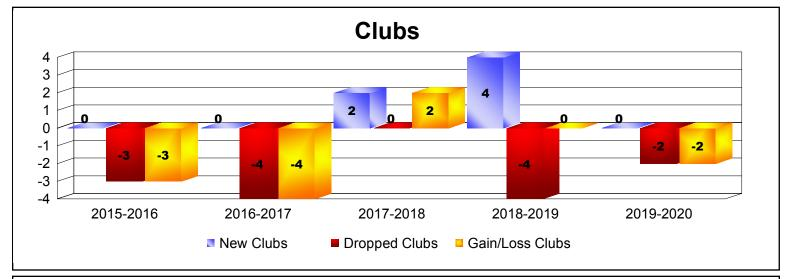
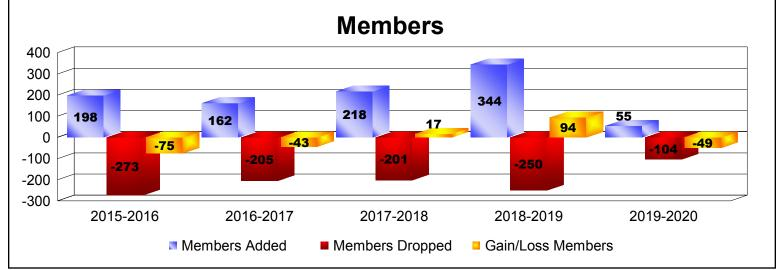
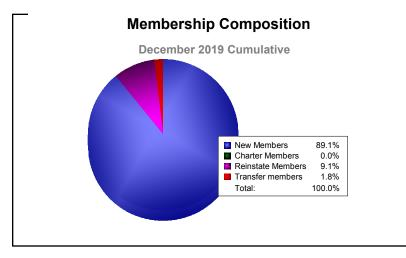
District 16 J

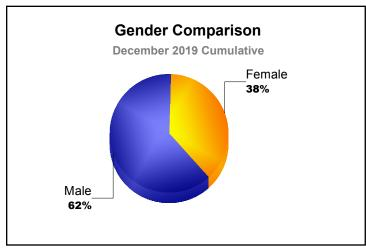
As of December 2019 Cumulative

Year	New Clubs	Dropped Clubs	Gain/ Loss Clubs	New Members	Charter Members	Reinstate Members	Transfer Members	Total Member Added	Total Members Dropped	Gain/ Loss Members
2015-2016	0	-3	-3	145	6	38	9	198	-273	-75
2016-2017	0	-4	-4	143	2	7	10	162	-205	-43
2017-2018	2	0	2	154	59	3	2	218	-201	17
2018-2019	4	-4	0	215	96	23	10	344	-250	94
2019-2020	0	-2	-2	49	0	5	1	55	-104	-49
Average	1	-3	-1	141	33	15	6	195	-207	-11









MBR0065 Page 1 of 1 1/6/2020 4:34:23AM